

UNIVERSITY OF CAMBRIDGE INTERNATIONAL EXAMINATIONS International General Certificate of Secondary Education

	CANDIDATE NAME											
	CENTRE NUMBER								CANDIDATE NUMBER			
х л л л л л л л л л л л л л	PHYSICS										(	)625/52
ມ	Paper 5 Practic	al Test							Oc	tober/	Novemb	oer 2012
										1 h	our 15	minutes
	Candidates answ	wer on tl	ne Ques	tion P	aper							
	Additional Mater	rials:	As liste	ed in t	he C	onfide	ntial Instructio	ons				
*		NOTDU			<del>.</del>							

# READ THESE INSTRUCTIONS FIRST

Write your Centre number, candidate number and name in the spaces at the top of the page. Write in dark blue or black pen. You may use a pencil for any diagrams, graphs or rough working. Do not use staples, paper clips, highlighters, glue or correction fluid.

DO **NOT** WRITE IN ANY BARCODES.

Answer **all** questions.

At the end of the examination, fasten all your work securely together. The number of marks is given in brackets [] at the end of each question or part question.

For Examiner's Use				
1				
2				
3				
4				
Total				

This document consists of **9** printed pages and **3** blank pages.



Carry out the following instructions, referring to Fig. 1.1. The apparatus has been set up for

For Examiner's Use

In this experiment, you will investigate a pendulum.

https://xtremepape.rs/

1

0625/52/O/N/12

(c) (i) Pull the pendulum bob to one side until it is vertically above the 52.0 cm mark on the rule. Release the pendulum bob, then measure and record in Table 1.1 the time *t* taken for 10 complete swings of the pendulum. The distance *d* that the pendulum bob was moved is recorded in the first column of the table.

For Examiner's Use

(ii) Calculate the period T of the pendulum. The period T is the time taken for one complete swing of the pendulum.

d/	t/	Τ/
2.0		
3.0		
4.0		
5.0		
6.0		

#### Table 1.1

- (iii) Repeat steps (i) and (ii) using d values of 3.0 cm, 4.0 cm, 5.0 cm and 6.0 cm.
- (iv) Complete the column headings in the table.

[5]

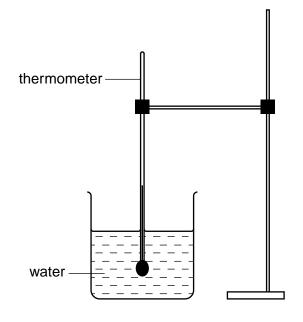
- (d) Using the evidence in the table, describe the effect on the period T of increasing the distance d. Justify your answer by reference to your results.
- (e) Explain briefly why it is sensible to measure the time taken for ten swings of the pendulum rather than one.

.....[1]

[Total: 10]

2 In this experiment, you will investigate the rate of cooling of water.

You are provided with a supply of hot water and a supply of water at room temperature. Carry out the following instructions referring to Fig. 2.1.





(a) Measure and record room temperature  $\theta_{R}$ .

θ<sub>R</sub> = .....[1]

(b) (i) Pour 200 cm<sup>3</sup> of the hot water supplied into the beaker. Place the thermometer in the beaker of water.

Measure and record the temperature  $\theta_0$  of the water.

*θ*<sub>0</sub> = .....[1]

(ii) Start the stopclock and record the temperature  $\theta_1$  of the water at time t = 100 s.

*θ*<sub>1</sub> = .....[1]

(iii) Calculate the temperature difference  $\theta_A$  between  $\theta_0$  and room temperature  $\theta_R$  using the equation  $\theta_A = (\theta_0 - \theta_R)$ .

 $\theta_A = \dots$ 

(iv) Calculate the temperature fall  $\theta_{\rm H}$  of the hot water using the equation  $\theta_{\rm H} = (\theta_0 - \theta_1)$ .

θ<sub>H</sub> = .....[1]

© UCLES 2012

https://xtremepape.rs/

#### For Examiner's Use

(c)		pty the beaker. Pour 100 cm <sup>3</sup> of the hot water supplied into the beaker. Add 100 cm <sup>3</sup> he water at room temperature to the beaker. Briefly stir the water.	For Examiner's Use
	(i)	Measure and record the temperature $\theta_2$ of the warm water.	
		$\theta_2 = \dots$	
	(ii)	Start the stopclock and record the temperature $\theta_3$ of the water at time $t = 100$ s.	
		$\theta_3 = \dots$ [1]	
	(iii)	Calculate the temperature difference $\theta_B$ between $\theta_2$ and room temperature $\theta_R$ using the equation $\theta_B = (\theta_2 - \theta_R)$ .	
		$\theta_{B}$ =	
	(iv)	Calculate the temperature fall $\theta_W$ of the warm water using the equation $\theta_W = (\theta_2 - \theta_3)$ .	
		θ <sub>W</sub> =[1]	
(d)	betw $\frac{\theta_{A}}{\theta_{H}}$ Star	tudent suggests that the rate of temperature change is proportional to the difference ween the starting temperature and room temperature. This can be expressed as $=\frac{\theta_{\rm B}}{\theta_{\rm W}}$ . te whether your results support this suggestion and justify your answer with reference he results.	
		ement	
		[2]	
(e)		is experiment were to be repeated in order to check the results, it would be important control the conditions.	
	Sug	gest two such conditions that should be controlled.	
	1		
	2	[2]	

3 In this experiment, you will investigate current and potential difference using lamps in series and parallel circuits.

For Examiner's Use

Carry out the following instructions, referring to Figs. 3.1 and 3.2. The circuit shown in Fig. 3.1 is set up for you.

6

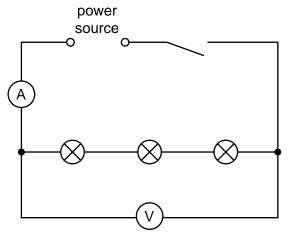
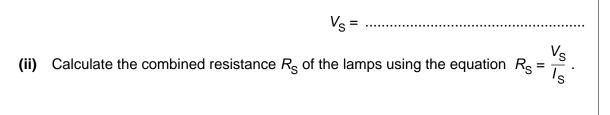


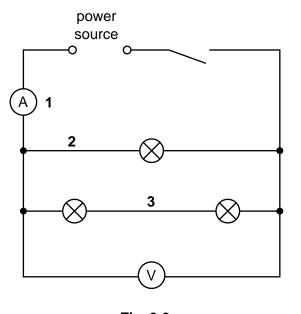
Fig. 3.1

(a) (i) Switch on. Measure and record the current  $I_{\rm S}$  in the lamps and the potential difference  $V_{\rm S}$  across the three lamps. Switch off.



I<sub>S</sub> = .....

- [3]
- (b) Rearrange the circuit as shown in Fig. 3.2. The ammeter is in position 1.



Switch on. Measure and record the potential difference  $V_{\rm P}$  across the combination (i) of lamps. V<sub>P</sub> = ..... Measure and record the current  $I_1$ . Switch off. (ii) *I*<sub>1</sub> = ..... (iii) Move the ammeter to position 2 as shown in Fig. 3.2. Switch on. Measure and record the current  $I_2$ . Switch off. *I*<sub>2</sub> = ..... Move the ammeter to position 3 as shown in Fig. 3.2. Switch on. Measure and (iv) record the current  $I_3$ . Switch off. *I*<sub>3</sub> = ..... Calculate the total current  $I_{\rm C}$  using the equation  $I_{\rm C} = I_2 + I_3$ . (v) *I*<sub>C</sub> = ..... (vi) Calculate the total resistance  $R_{\rm P}$  of the combination of the lamps, using the equation  $R_{\rm P} = \frac{V_{\rm P}}{I_{\rm A}} \, .$ R<sub>P</sub> = ..... [5] (c) A student decides to investigate the effect on  $R_{\rm P}$  of changing the current  $I_{\rm 1}$ , using a variable resistor (rheostat). In the space below, copy the diagram shown in Fig. 3.2, but with the addition of a variable resistor connected in the circuit at a suitable position for the investigation.

7

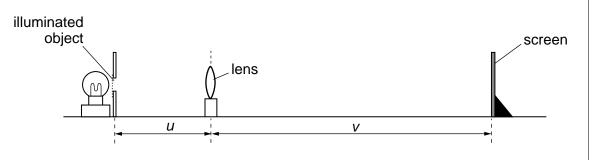
[2] [Total: 10] **[Turn over** 

For

Examiner's Use

4 In this experiment, you will determine the focal length of a lens.

Carry out the following instructions, referring to Fig. 4.1.





- (a) Place the lens a distance u = 30.0 cm from the illuminated object. Move the screen until a sharply focused image of the object is seen on the screen.
  - (i) Measure, and record in Table 4.1, the distance v between the centre of the lens and the screen.
  - (ii) Calculate *uv* and enter the value in the table.
  - (iii) Measure, and record in the table, the distance *d* between the illuminated object and the screen.
- (b) Repeat the steps in (a) using u values of 45.0 cm, 50.0 cm, 55.0 cm and 60.0 cm.

u/cm	v/cm	uv/cm <sup>2</sup>	d/cm
30.0			
45.0			
50.0			
55.0			
60.0			


### Table 4.1

[2]

For Examiner's Use

(c) Plot a graph of *uv*/cm<sup>2</sup> (*y*-axis) against *d*/cm (*x*-axis). You do **not** need to begin the axes at the origin (0,0).

For Examiner's Use



*G* = .....[2]

(ii) State a value for the focal length *f* of the lens, giving your answer to a suitable number of significant figures for this experiment.

*f* = .....[2]

[Total: 10]

# **BLANK PAGE**

# **BLANK PAGE**

11

### **BLANK PAGE**

Permission to reproduce items where third-party owned material protected by copyright is included has been sought and cleared where possible. Every reasonable effort has been made by the publisher (UCLES) to trace copyright holders, but if any items requiring clearance have unwittingly been included, the publisher will be pleased to make amends at the earliest possible opportunity.

University of Cambridge International Examinations is part of the Cambridge Assessment Group. Cambridge Assessment is the brand name of University of Cambridge Local Examinations Syndicate (UCLES), which is itself a department of the University of Cambridge.